Word Sliders

Spl-Words

Step 1

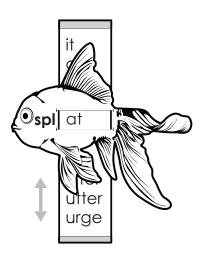
Print the fish word slider on cardstock paper and cut out all the items along the bold black lines.


Step 2

Cut along the two dotted lines located on the fish.

Step 3

Color your slider. Then weave the word strip through the fish.








Preview

Please log in to download the printable version of this worksheet.



Word Sliders

Spl-Words

it ash een atter



Preview

Please log in to download the printable version of this worksheet.

inter utter urge