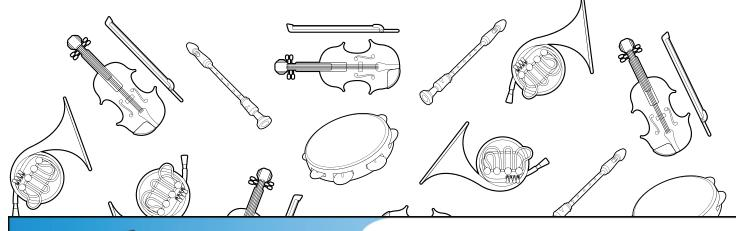
Instrument Bar Graph

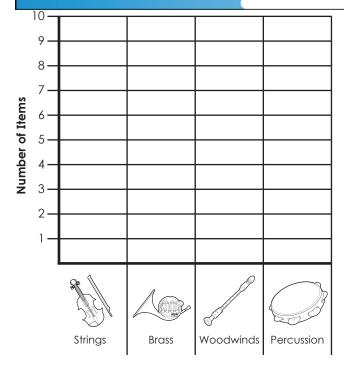
Count each of the instruments and use the information to complete the graph.





Preview

Please log in to download the printable version of this worksheet.

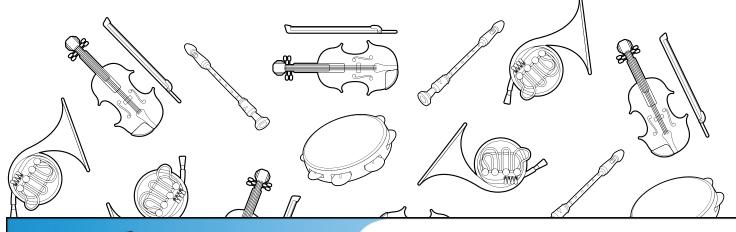


- 1. Which item appears the most?
- 2. Which item appears the least?
- 3. How many more strings are needed to make 10 strings?
- 4. How many more brass are there than woodwinds?
- 5. What is the total number of strings and percussion?

ANSWER KEY

Instrument Bar Graph

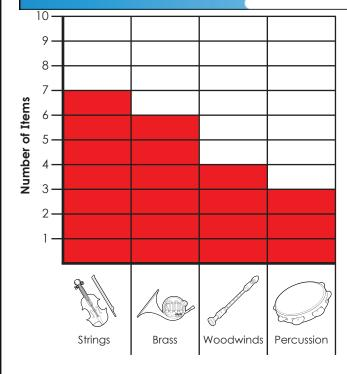
Count each of the instruments and use the information to complete the graph.





Preview

Please log in to download the printable version of this worksheet.



- Which item appears the most?
 strings
- 2. Which item appears the least? **percussion**
- 3. How many more strings are needed to make 10 strings? ___
- 4. How many more brass are there than woodwinds?
- 5. What is the total number of strings and percussion?

10

3