
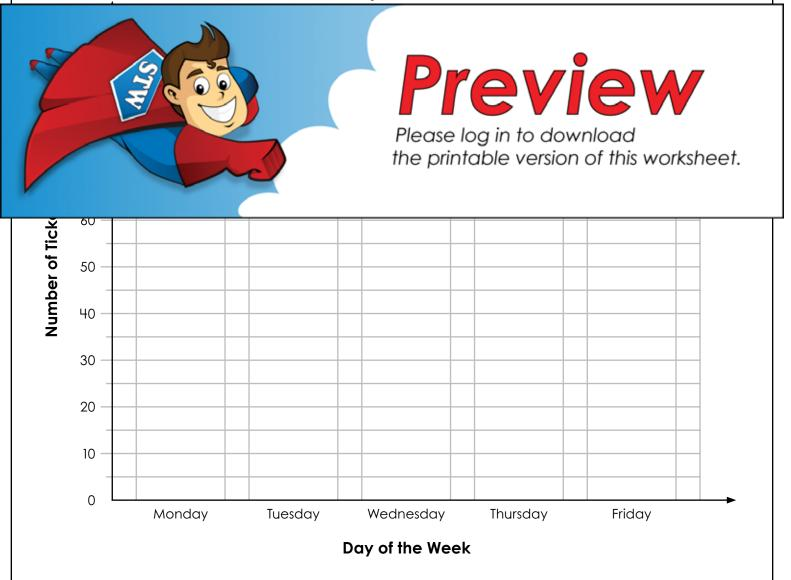
Bar Graph of Ticket Sales

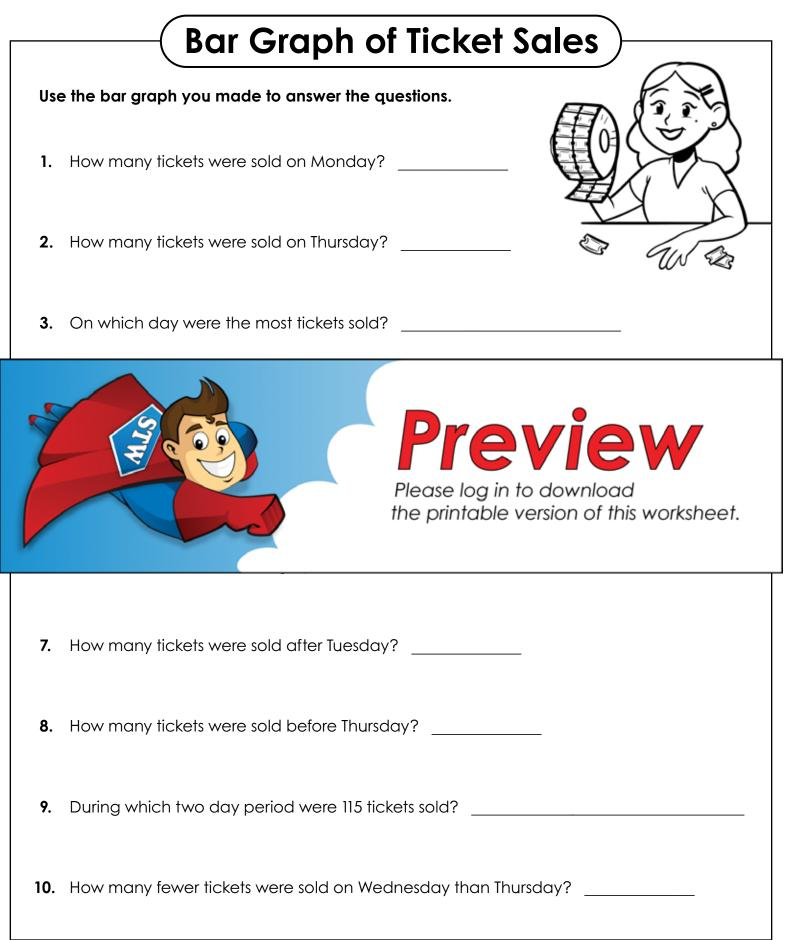
Esther's school sold raffle tickets last week. The table below shows the number of tickets sold each day. Use the information in the table to complete the graph.

Monday	Tuesday	Wednesday	Thursday	Friday
55	40	25	35	80



Esther's Daily Raffle Ticket Sales





ANSWER KEY

Bar Graph of Ticket Sales

Esther's school sold raffle tickets last week. The table below shows the number of tickets sold each day. Use the information in the table to complete the graph.



Please log in to download the printable version of this worksheet.

Thursday

Friday

Wednesday

Day of the Week

Tuesday

0

Monday

ANSWER KEY

Bar Graph of Ticket Sales

Use the bar graph you made to answer the questions.

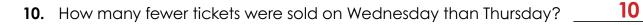
1. How many tickets were sold on Monday?



Preview

55

Please log in to download the printable version of this worksheet.



Super Teacher Worksheets - www.superteacherworksheets.com