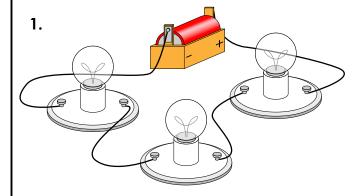
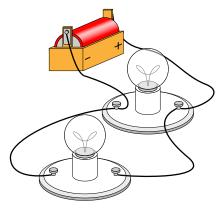
### **Series & Parallel Circuits**

Tell whether each picture shows a series <u>circuit</u> or <u>parallel circuit</u>.




2.



type: \_\_\_\_\_

type: \_\_\_\_\_

3.



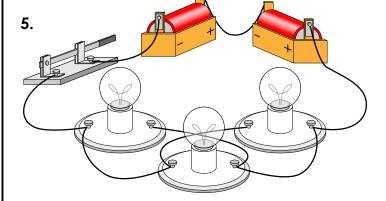
# ∽PREVIEW<sup>,</sup>

Please log in or register to download the printable version of this worksheet.

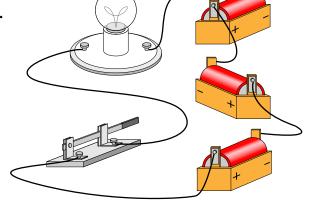


type: \_\_\_\_\_

type: \_\_\_\_\_



6.



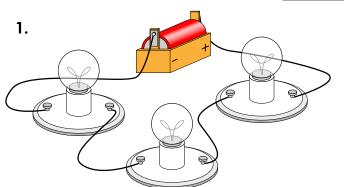
type: \_

type: \_\_\_\_

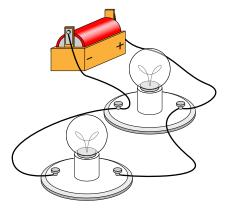
#### **ANSWER KEY**

## **Series & Parallel Circuits**

Tell whether each picture shows a series circuit or parallel circuit.




2.



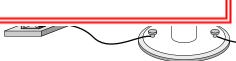
type: \_\_\_\_series circuit

type: parallel circuit



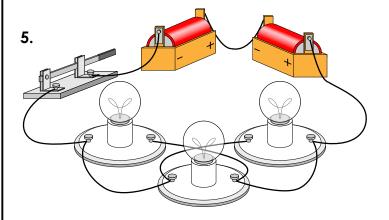
## ∽PREVIEW~

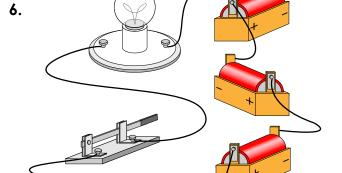
Please log in or register to download the printable version of this worksheet.



type: <u>parallel circuit</u>

type: series circuit





type: \_\_\_\_\_parallel circuit type: \_\_\_\_\_series circuit