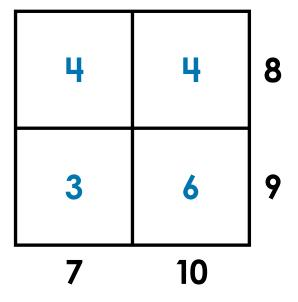
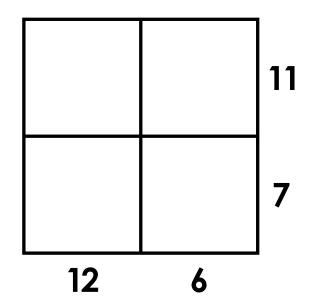
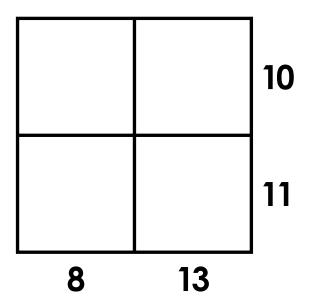
Addition Squares

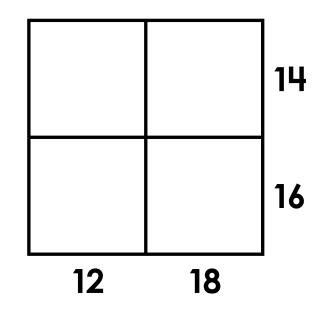
Level 2 - Puzzle Set 3

Fill in the squares so the sums are correct on the right side and on the bottom. The first one has been done for you.









ANSWER KEY

Note to Teacher: Occasionally there is more than one correct solution. Please check student papers carefully.

Addition Squares

Level 2 - Puzzle Set 3

Fill in the squares so the sums are correct on the right side and on the bottom. The first one has been done for you.

