Word Slider

-ow Words (Long-o)

Step 1

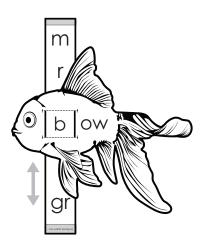
Print both pages of this file on card stock. Cut out the picture and letter strip.


Step 2

Make slits in the picture by cutting along the dotted lines in the center of the fish.

Step 3

Color your slider.
Weave the letter strip through the fish.
Students can slide the strip up and down to view words.



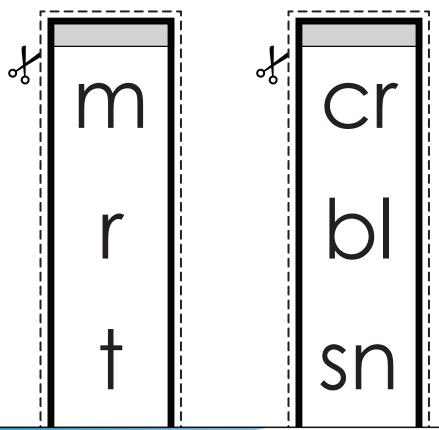






Word Slider

-ow Words (Long-o)





Preview

Please log in to download the printable version of this worksheet.

