Word Slider

-ear Words (/ar/)

Step 1

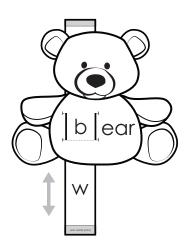
Print both pages of this file on card stock. Cut out the picture and letter strip.

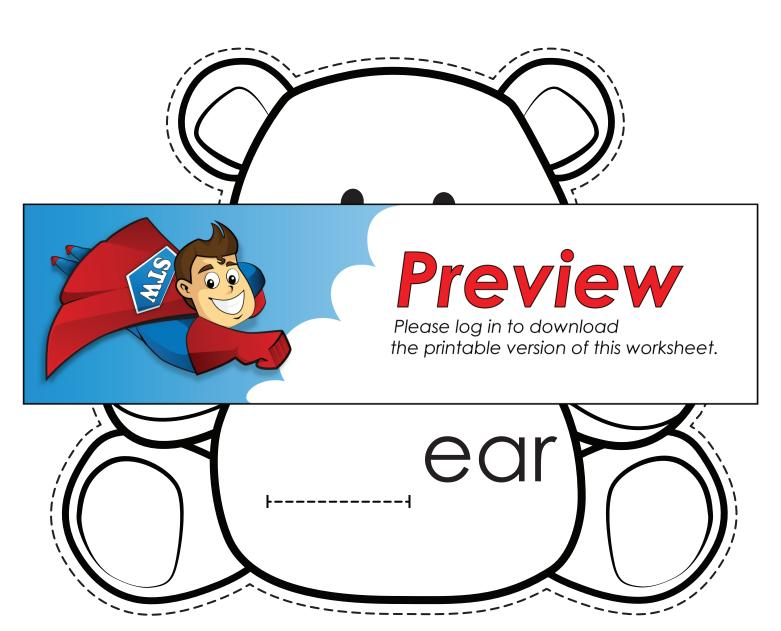
Step 2

Make slits in the picture by cutting along the dotted lines in the center of the bear.

Step 3


Color your slider.
Weave the letter strip through the bear.
Students can slide the strip up and down to view words.





Word Slider

-ear Words (/ar/)





Preview

Please log in to download the printable version of this worksheet.

