#### Making Fun By Kelly Hashway

Trevor rolled a bouncing ball back and forth between his hands on the kitchen table. His father was supposed to come home early from work to take him to Game World. But it was almost seven and Trevor's dad called to say he had to work late.

"Hey, little bro." Anthony patted Trevor's shoulder. "Are you going to sit there and sulk all night or would you like to hang out with me?"



Trevor shrugged. "I don't feel like going to Game World anymore."

"Good, because I wasn't going to take you to Game World. I have something else in mind."

Anthony nudged Trevor's shoulder and motioned for him to follow.

Trevor sighed as he got up and walked into Anthony's room where Anthony picked up a box on his desk.

"What's that?" Trevor asked.

"It's a make your own bouncing ball kit."

"No way. You can't make those things yourself." Trevor loved playing with bouncy balls. He had

an entire collection. Surely he'd know if it was possible to make them at home.

"Oh really? I guess you don't want to try it then."

"I didn't say that," Trevor said.

Anthony opened the box and removed two cups, which he filled with water from the kitchen

sink. "Now, pour the colored stuff in these packets into the molds."

"Aren't you making one, too?" Trevor asked.

"Sure." Anthony leaned close to Trevor and whispered, "Bet my ball bounces higher than

#### yours." He smiled.

"You're on!"

Trevor used the blue and green powdery mixes for his ball. Anthony chose red and black. They put the molds in the water and waited for the balls to form.

"How does this work?" Trevor asked.

"The water makes the powder turn to rubber." Anthony removed the molds and placed them

on the table for ten minutes. Trevor couldn't wait to see if it worked.

"Okay, it's time." Anthony removed the balls from the molds and handed Trevor his blue and green ball.

Trevor stared at the ball. It looked like the ones in his collection. "Think they really bounce?"

"Only one way to find out." Anthony walked to the hallway with Trevor on his heels. They stood

at opposite ends. "Ready?"


"Ready." They each bounced their balls to the other. "Whoa! They work!" Trevor bounced

Anthony's ball back to him. "This is awesome."

"See, making your own fun is better than going to Game World."

"You're right. Let's make some more."

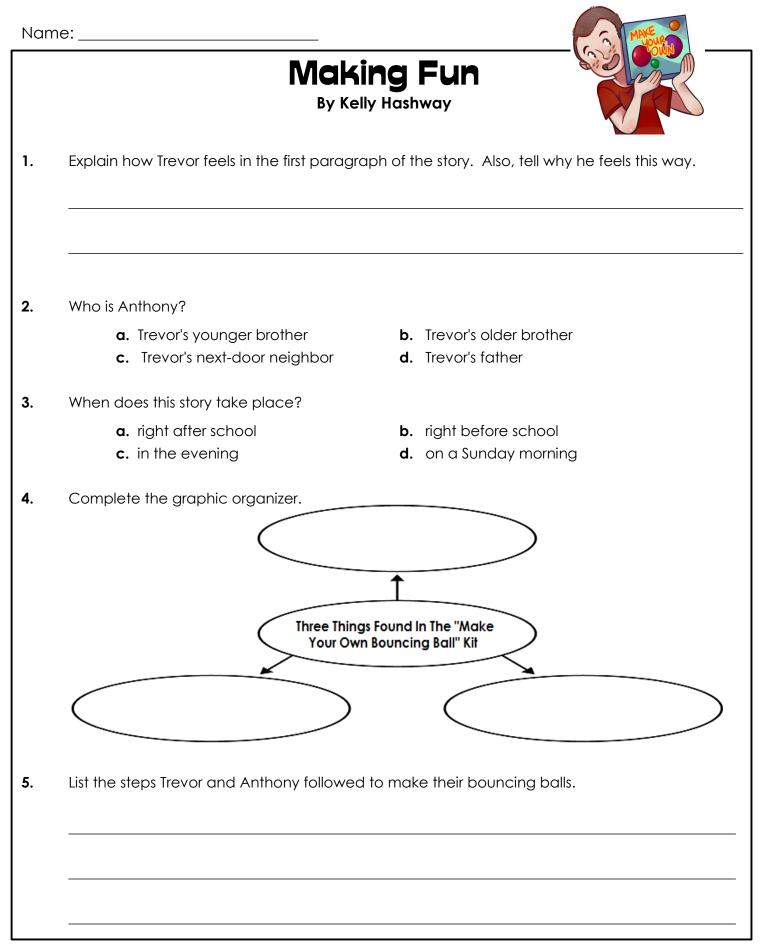
### **About the Author**



Kelly Hashway's picture book, May the Best Dog Win, is now available!

Dash has the perfect life until the Super Sweeper 5000 shows up. Sweeper runs all over the house sucking up the leftover food scraps, and he even gets his own room! But Dash won't give up his place as the favorite dog without a fight.

Hashway, Kelly. May the Best Dog Win. ISBN: 9780984589081



Hame:	
	Kelly Hashway
Match each vocabulary word on the left with the definition on the right.	
1 entire	<b>a.</b> pout
2 collection	<b>b.</b> envelopes
<b>3.</b> leaned	c. stretchable, bendable, bouncy substance
<b>4.</b> packets	<ul> <li>on the other side; in a place across from someone or something</li> </ul>
<b>5.</b> molds	<ul> <li>a group of objects that are saved and have something in common</li> </ul>
<b>6.</b> rubber	f. moved closer
7 opposite	g. whole
8 sulk	<ul> <li>hollow containers into which liquid is poured so it can harden into solid shapes</li> </ul>
Now try this: Find each of the words	above in the story and highlight them.

# Making Fun

By Kelly Hashway

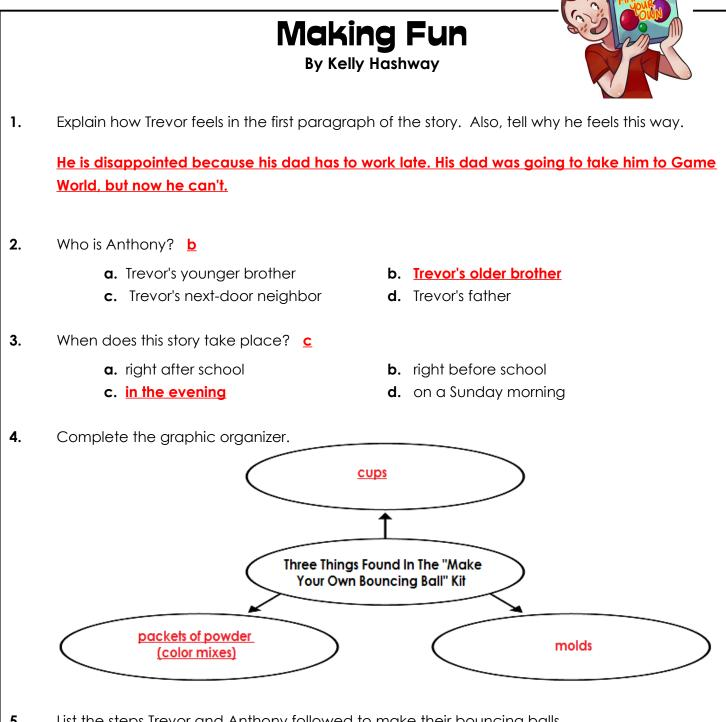
In the story, "Making Fun," Anthony and his brother find a way to amuse themselves on a boring evening by making bouncing balls from a kit.

Write about a time when you were bored and had to find something interesting to do on your own. Describe what you did to amuse yourself.



Super Teacher Worksheets	-	www.superteacherworksheets.com
--------------------------	---	--------------------------------

## **ANSWER KEY**



5. List the steps Trevor and Anthony followed to make their bouncing balls.

<u>Step 1. Fill cups with water.</u> <u>Step 3. Put the molds in the water.</u> Step 2. Pour powder into molds. Step 4. Wait ten minutes for the balls to form.

## **ANSWER KEY**

# **Making Fun**

By Kelly Hashway

Match each vocabulary word on the left with the definition on the right.



1.	g	entire	a.	pout
2.	<u>e</u>	collection	b.	envelopes
3.	f	leaned	c.	stretchable, bendable, bouncy substance
4.	<u>b</u>	packets	d.	on the other side; in a place across from someone or something
5.	<u>h</u>	molds	e.	a group of objects that are saved and have something in common
6.	<u>C</u>	rubber	f.	moved closer
7.	<u>d</u>	opposite	g.	whole
8.	<u>a</u>	sulk	h.	hollow containers into which liquid is poured so it can harden into solid shapes
• Now try this: Find each of the words above in the story and highlight them.				