
### The Mitten Class Book

#### **Materials**

- copies of the template on page 2 of this file (one per student)
- cover page on pages 3 and 4 of this file (page 3 has a full-color cover; page 4 has a black-and-white cover)
- crayons and pencils
- The Mitten picture book, by Jan Brett





#### What to Do

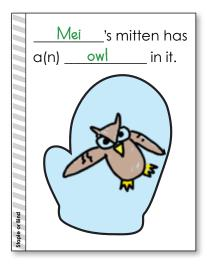


# **Preview**

Please log in to download the printable version of this worksheet.







- **3.** Place all of the pages together. Add the cover page. Staple the pages together or use a plastic comb binding machine.
- 4. Read the finished book aloud to your class.

's mitten has (first name) in it. a(n)(animal) Preview Please log in to download the printable version of this worksheet. Staple or Bind

442628






## Preview

Please log in to download the printable version of this worksheet.



A class book written and illustrated by



A class book written and illustrated by