# **Short-E Picture Sorting Cards**

## **Objective:**

Students sort each word into a group based on the vowel sound.


### Set up:


Print the cards on thick paper or card stock.

Cut the cards on the dotted lines.

### How to Play:

Students say the name of each item pictured. Then they sort the item into one of two groups: words with the short-e sound or words without the short-e sound.







**ĕ Words:** bed, bell, men, belt, net, shell, tent, nest, sled, dress, shed, stem, chess, web, bench

**Not ě Words:** seal, ax, clean, cheese, game, leaf, ship, key, cap, wheel, chain, feet, beak


# ĕ Not ĕ Words Words




Super Teacher Worksheets - www.superteacherworksheets.com



Super Teacher Worksheets - www.superteacherworksheets.com



Super Teacher Worksheets - www.superteacherworksheets.com



Super Teacher Worksheets - www.superteacherworksheets.com