

#### **Math Buzz**

Write the fact family for the numbers in the box.

5 11 16


\_\_\_\_ + \_\_\_ = \_\_\_\_

\_\_\_\_ + \_\_\_ = \_\_\_\_

\_\_\_\_ = \_\_\_\_

- =

What time is shown on the clock?








Subtract.

	Tens	Ones
-	6	5 3

Kali has two horses on her farm. Each horse has 4 legs. How many legs are there in all?



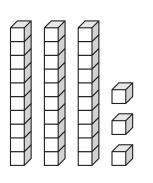
answer: \_\_\_\_\_legs



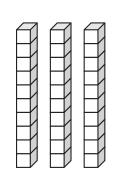
### **Math Buzz**

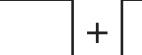
I have 6 faces. They are all squares. What shape am I?

sphere cube cone



Add.











# Preview

Please log in to download the printable version of this worksheet.

Color the dime.











### **Math Buzz**

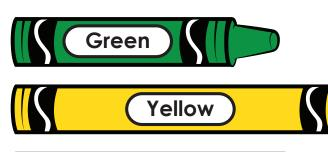


Daily Math Practice

(A)

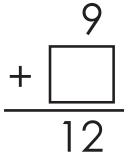
128

Write **shorter** or **longer** to complete the sentences.



**Purple** 

Solve.





### Preview

Please log in to download the printable version of this worksheet.

Add.

	Tens	Ones			
	+	2			
+		6			

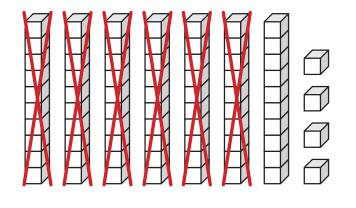
Julian went to the store with his mom. They got 8 apples, 7 oranges, and 9 bananas. How many pieces of fruit did they get in all?

answer: \_\_\_\_\_ pieces of fruit



### **Math Buzz**

Subtract.



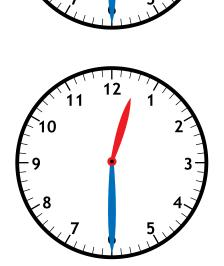
Fill in the missing numbers.

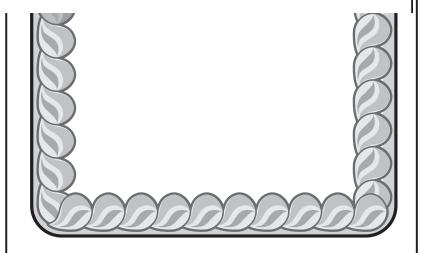
	10 less	
1 less	26	1 more
	10 more	



## Preview

Please log in to download the printable version of this worksheet.





There are \_\_\_\_\_ equal parts.

### Math Buzz

Subtract.

Tens	Ones
5	8 4

Add.



Daily Math Practice

A

130

Color the quarter.











### 



Please log in to download the printable version of this worksheet.





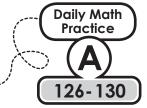
Snowballs		
Ту		
Mila		
Kayden		

Each O = 1 snowball

#### Math Buzz

#### **ANSWERS**





Write the fact family for the numbers in the box



What time is shown on the clock?

Subtract.

	Tens	Ones
	6	5
_		3
	6	2

Kali has two horses on her farm. Each horse has 4 legs. How many legs are there in all?

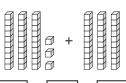




I have 6 faces. They are all squares. What shape am I?



Add.



Compare using < or >.



Color the dime.











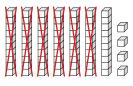
### Preview

Please log in to download the printable version of this worksheet.



answer: \_\_\_\_ pieces of truit

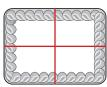
Subtract.



Fill in the missing numbers.



Draw lines to show how the cake can be cut into equal fourths.



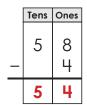
There are 4 equal parts. Answers may vary.

Which clock shows [12:30]?





Subtract.



Add.

Color the quarter.







The tally chart shows how many snowballs Ty, Mila, and Kaden made. Use the tally chart to complete the picture graph.

Snowballs						
Ту	#	I	I			
Mila	#	Ī	Ī	Ī	Ī	
Kayden	#					

