
Domino - Addition Matching Game



U+6=10		5 + 7 = 12
6 + 7 = 13	7+7=14	7 + 8 = 15
8 + 8 	8 + 9 = 17	8 = 5 + 5

This game is played like the memory match card game that many children are familiar with. It is designed to reinforce their understanding of basic addition.

Materials:

Domino cards and addition fact cards (pages 2-5)

Set up:

Copy the cards on card stock so students cannot see through the paper

Cut the cards on the dotted lines

Laminate the cards, if desired

Note: Use only the first two pages of cards for addition facts with sums up to 9. Use all 4 pages of cards for addition facts with sums up to 18

How to Play:

Lay all of the cards upside-down on the table and mix them up.

Players will try to flip pairs of matching cards.

example: The card



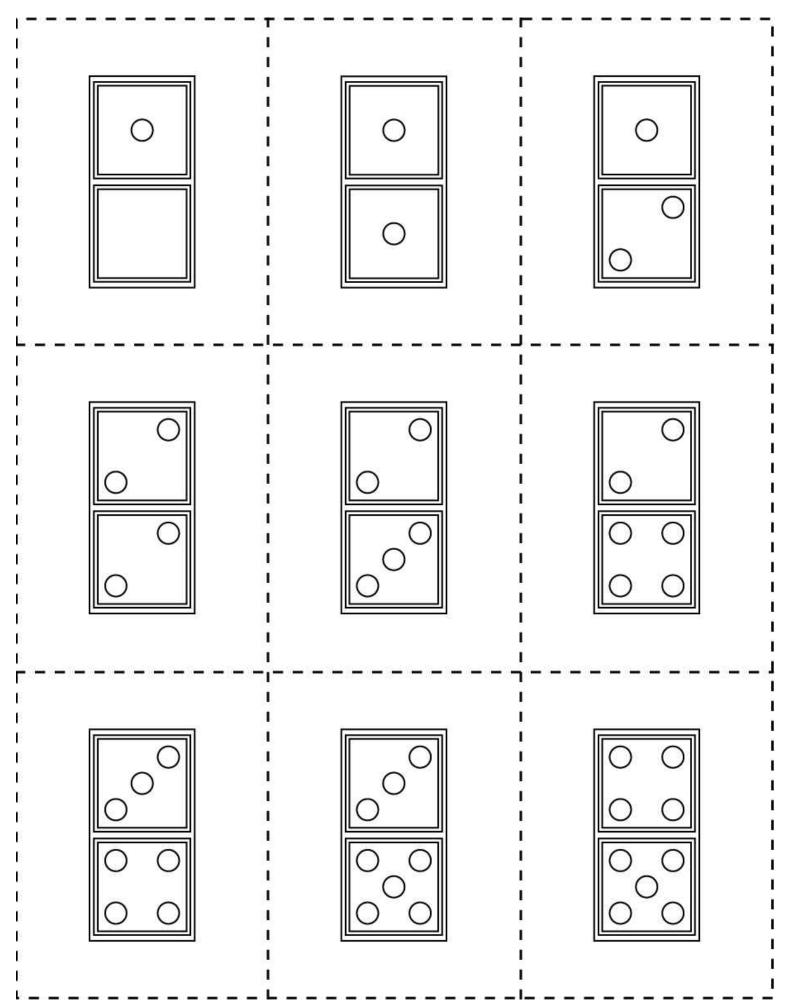
matches the card



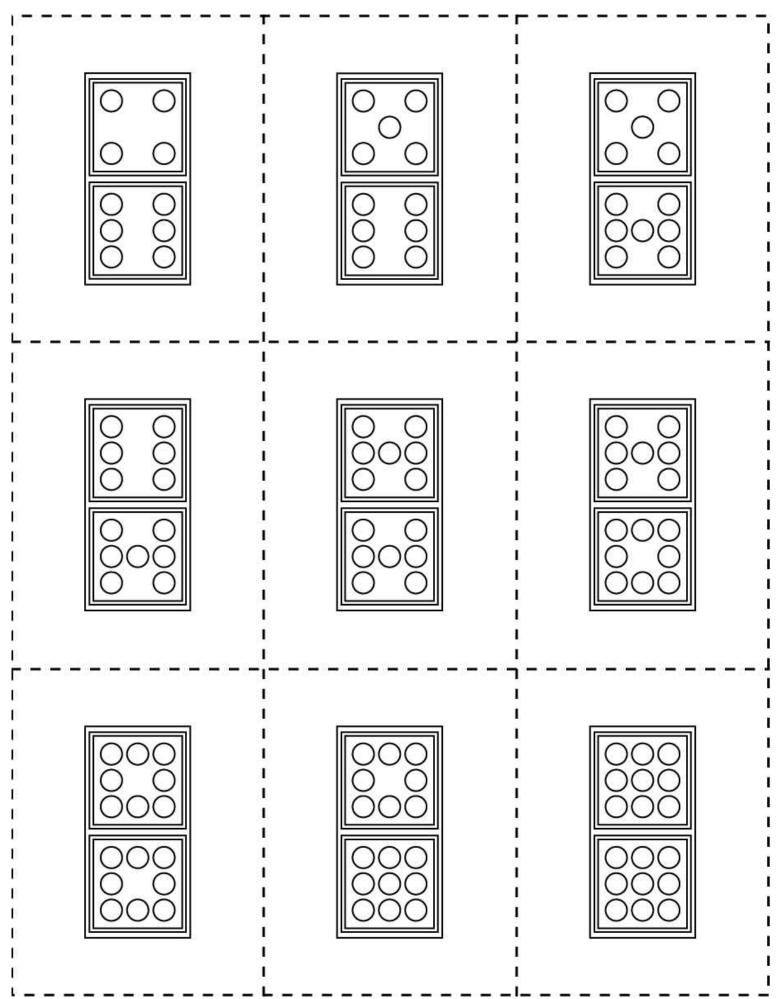
Player 1 flips two cards. If the cards match, he or she gets to keep both cards. If the cards do not match, then the cards are flipped back upside-down.

Then, player 2 gets a turn to try to flip matching cards. Players alternate until all cards have been removed from the game.

When the game is over, the player with the most cards is the winner.



	Z = + + -	+ $2 = 3$
2 + 2 = 4	2 + 3 = 5	2 + 4 = 6
3+ H = 7	3 + 2	6



0 = 9 + +		5 + 7 = 12
6 + 7 = 13	<u> </u>	7 + 8 = 15
9 = 8 + 8	2 + d = 1 <u>7</u>	8 - b + b