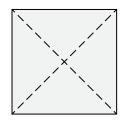


Super Teacher Worksheets - www.superteacherworksheets.com


How to make the Cootie Catcher:

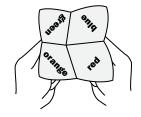
- 1. Cut out your cootie catcher and color it. Place the square faceup and fold and unfold the square in diagonals from corner to corner so you end up with x shaped creases.
- 2. Place the square facedown and fold each of the four corners in so the points meet in the center.





- 5. Slide both thumbs and index fingers under the four flaps.
- 6. Pinch the top corners together with the thumbs and fingers under the flaps to form a point.





How to play:

1. Choose one of the colors printed on the outside square (red, blue, green, or orange).

